

CO₂Sensor Basic / ES 999

CO₂ sensor

Sensor for ventilation plant for increased comfort

Optional accessories: External power supply with set-point relay MultiController E 0-100% MultiController E Regulate

Properties:

ES 999 is to be used as sensor for controlling ventilation according to CO₂ level in single rooms or in more complicated ventilation systems. ES 999 is provided with a 0-10V proportional output based on the current CO₂ level, which is used as input for a regulator or ventilation plant.

Both design and ease-of-use have been prioritised:

Easy mounting and installation.

Maintenance free.

Discreet sensor ideal for mounting in households and office environments. Input signal for controlling ventilation plant based on CO₂ level.

To be used only as CO₂ measurer.

Functionality:

ES 999 measures the CO_2 level in the room and translates the measurement to a proportional 0-10V output. ES 999 can also be used as ON/OFF controller in combination with external 0-10V set-point relay. Power supply ES 963 is designet for use with the CO_2 sensor and has a built-in set-point relay.

CO, proportional output:

The voltage varies proportionally with the CO_2 level between 0 and 10V corresponding to 0 and 2000 ppm.

Mounting / installation:

Supply:

Supply is connected to the clamps marked + og 0 for DC or \sim og \perp for AC. CO₀ level:

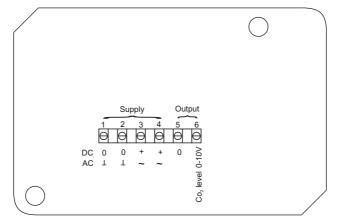
The output signal is polarized and should therefore be connected correctly as shown on the drawing and on the marking on the clamps terminal.

Connection diagram

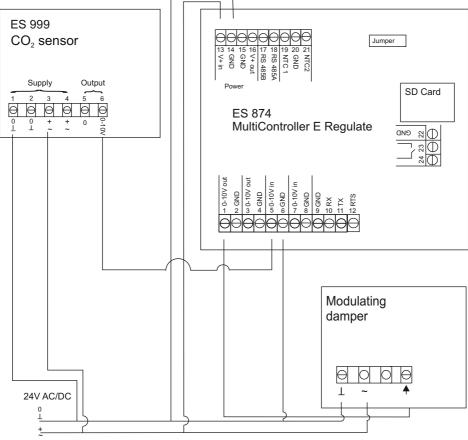
Front



Rear



Connection diagram for regulator and modulating damper:



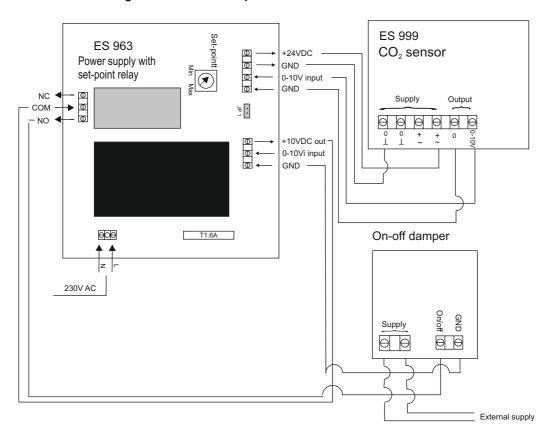
Important:

The unit is intended for mounting in the supplied base. Alternative mounting may influence the function of the CO_2 sensor.

To be connected in accordance with the current low voltage directive.

The suggested regulator is also available for 230V AC supply (ES 974), please consult the appropriate instructions for mounting.

Connection diagram for on/off damper:



Important:

The unit is intended for mounting in the supplied base. Alternative mounting may influence the function of the ${\rm CO_2}$ sensor.

To be connected in accordance with the current low voltage directive.

Accessories for ES 999:

ES 963 External Power supply with set-point relay.

Complete power supply for ES 999 which is capable of supplying one sensor. For connection to 230V AC with 24V DC 3VA output voltage. The design matches the ES 999 elegant style of enclosure. In addition the ES 963 has a built in set-point relay which provides the possibilty of an on/off function.





Technical data:

Supply: DC: 24V ±10% 3VA

AC: 24V ±10% 6,4VA

Operating temperature: 10 - 50°C

Measuring range CO₂ sensor: 0 - 2000ppm

Accuracy CO₂ sensor: ±50ppm ved 500ppm

CO₂ proportional output: 0 - 10V 15mA

Maintenance free when used in households and office environments.

Enclosure: IP 21

Dimensions (HxBxD): 85 x 85 x 35 mm

WEEE

Electrical and electronic equipment contains material which may be hazardous to human health and environment if it is not handled correctly at disposal. Electrical and electronic equipment is marked with a crossed-out wheelie bin logo. This logo symbolises that electrical and electronic equipment should not be disposed of together with normal household waste but must be collected separately. Contact your local suthorities for further information on disposal of equipment under the WEEE directive



The product complies with the following standard

EN 60730-1



Date: 13-02-2013

Drawing: 950-205654_CO2SensorBasic_ES999_EN

Drawn by: FF-DF Rev.: 1.0

Manufactured by: LS Control A/S

LSCONTROL

lsc@lscontrol.dk tel. +45 5550 5550 fax +45 5550 2265 www.lscontrol.com